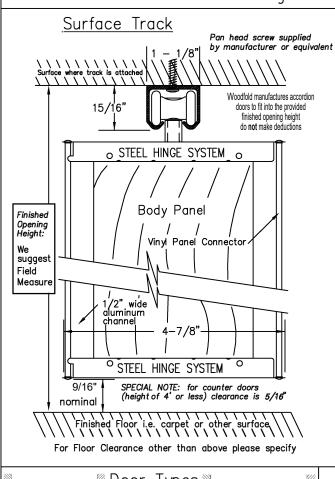
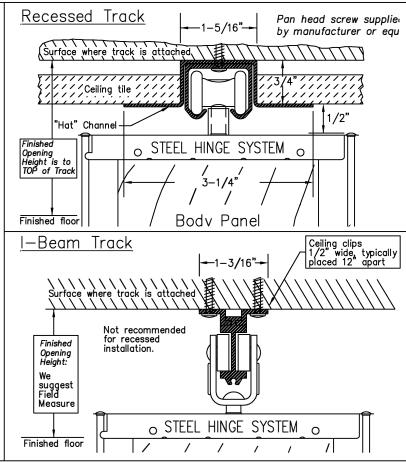
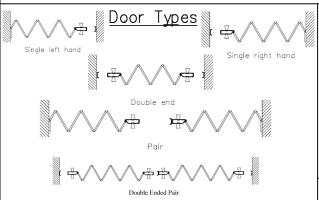
Series 440

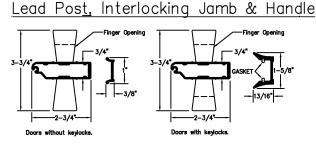
Page 1 of 2

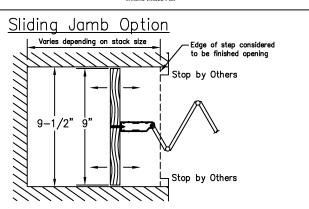
## SHOP DRAWINGS

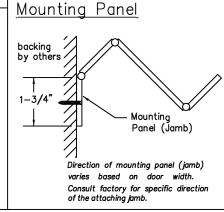


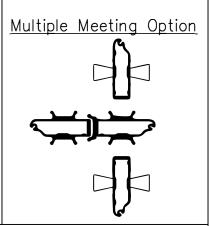










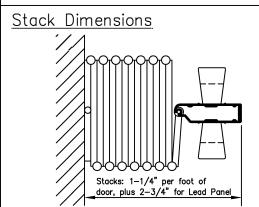


THESE SPECIFICATIONS ARE SUBJECT TO CHANGE WITHOUT NOTICE

# Series 440

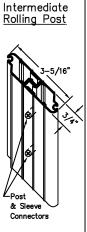
### Page 2 of 2

## SHOP DRAWINGS

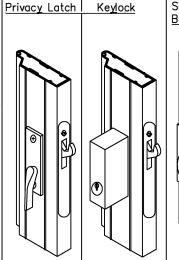


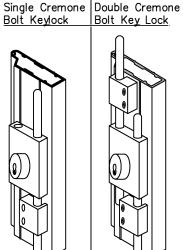
Intermediate Posts add 4" to Stack Each Lead

Post adds 2-3/4" to Stack



Required at 20'-0"





#### INFORMATION

Opening Width: Widths up to 20'-0" without Intermediate Posts

Opening Height: Custom made up to 10' -1"

Panels: Acrylic, Natural hardwood or vin)i-lam on MDF core

Panel Connectors: Extruded Vinyl Black, Brown Gray, Sand or White

Side Channels: Aluminum Frame surrounding the panels vertically

Hinge Hardware: Bronze or Silver

Wheels: Ball bearing n)ion wheels on steel axles (I-Beam for Curved Option)

Track Aluminum (straight or curvable): Bronze or Silver Recessed Hat Channel: Aluminum (straight only): White Lead Post, Interlocking jamb & Intermediate Post:

Black, Bronze, Silver, Sand or White Coordinated with panel connector

Latch: Deadlatch with thumb turn two sides Header: Constructions Details by Others

Height Average Weight 6'-10" 10lbs. Per lineal foot 8'-1" 12lbs. Per lineal foot 10'-1" 15lbs. Per lineal foot

See Woodfold Accordion Door brochure for additional details

#### Catch / Lock Options

Magnet Privacy Latch Springlatch Keylock 1 Side Keylock 2 Side Single Cremone Double Cremone Footbolts

Keylock Options

Magnet with strike plate centered at handle Thumbturn w/Emergency release opposite side Springlatch with thumb turn two sides Deadlatch with thumb turn one side, keylock one side

Deadlatch with keylock two sides

Single cremone with keylock (can't be keyed to match door lock)

Double cremone with keylock (can't be keyed to match door lock)

Drop Bolt or Spring Pin Bolt

Weiser Cylinder 6-Pin (Standard), Schlage 5-Pin cylinder or BEST Construction core to be keyed on site by others

to match existing job

	Architects Acceptance	
Job Name:	Ву:	
Supplier:	Date:	

Qty.	Single/Pair	Single End/Double End	Left or Right Stack	Width X Height	Material Finish/Color	Options

THESE SPECIFICATIONS ARE SUBJECT TO CHANGE WITHOUT NOTICE

Phone: Email:

503-357-7181 woodfold@woodfold.com

440 SD 1/23

Woodfold Mfg. Inc. 1811 18 Ave Forest Grove, OR. 97116 http://www.woodfold.com